

Economic Impact of Tourism In Chicago 2020

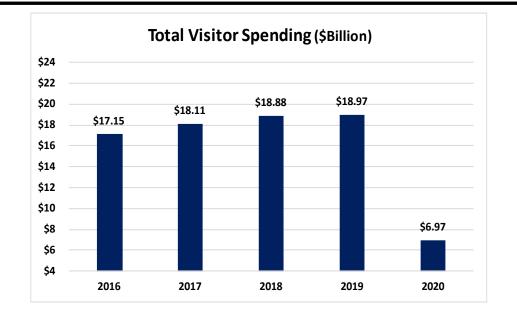
<u>Overview</u>

- Overall visitor spending in Chicago fell -63.2% to \$6.97 billion in 2020 reflecting the effects of the pandemic. Both domestic (-61.7%) and international (-75.6%) spending reflected the inability of travelers to visit Chicago.
- An estimated 67,808 tourism related jobs were reported lost in 2020. Employment losses were most pronounced in the lodging (-52,1%), retail (-45.2%), and recreation (-35.9%) sectors. These employment losses translated into a -42.0% loss in direct labor income along with a -60.2% loss in state and local tax revenue.

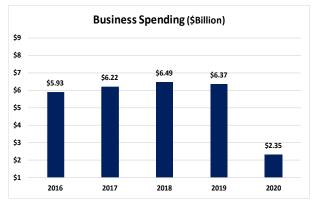
| | | Direct Travel Impact | | | |
|--|----------|----------------------|----------|----------|---------|
| | 2016 | 2017 | 2018 | 2019 | 2020 |
| Visitor Spending (\$Million) | \$17,150 | \$18,105 | \$18,876 | \$18,968 | \$6,972 |
| % Chang | е | 5.6% | 4.3% | 0.5% | -63.2% |
| Business | \$5,932 | \$6,224 | \$6,486 | \$6,374 | \$2,348 |
| Leisure | \$11,219 | \$11,881 | \$12,390 | \$12,595 | \$4,624 |
| Domestic | \$14,987 | \$15,953 | \$16,657 | \$16,820 | \$6,447 |
| International | \$2,163 | \$2,152 | \$2,219 | \$2,148 | \$525 |
| State & Local Tax Revenue (\$Million) | | | | \$2,520 | \$1,003 |
| % Chang | е | | | | -60.2% |
| Business | | | | \$910 | \$385 |
| Leisure | | | = | \$1,610 | \$618 |
| International (Federal, State & Local) | | | | \$491 | \$164 |
| Direct Labor Income (\$Million) | \$6,357 | \$6,505 | \$6,643 | \$6,918 | \$4,015 |
| % Chang | е | 2.3% | 2.1% | 4.1% | -42.0% |
| Business | \$2,244 | \$2,294 | \$2,343 | \$2,428 | \$1,412 |
| Leisure | \$4,113 | \$4,211 | \$4,301 | \$4,490 | \$2,603 |
| Tourism Related Employment | 152,290 | 156,443 | 157,729 | 158,722 | 90,914 |
| % Chang | е | 2.7% | 0.8% | 0.6% | -42.7% |
| Lodging | 27,428 | 28,039 | 28,632 | 28,556 | 13,684 |
| Food & Beverages | 62,669 | 64,140 | 64,273 | 65,031 | 35,621 |
| Retail | 14,891 | 14,849 | 14,483 | 13,557 | 8,686 |
| Recreation | 29,006 | 30,521 | 31,020 | 31,763 | 19,851 |
| Local Transportation | 14,824 | 15,338 | 15,651 | 16,125 | 10,704 |
| Air Transportation | 3,472 | 3,557 | 3,670 | 3,689 | 2,368 |
| By Sector | | | | | |
| Business | 55,706 | 57,160 | 57,625 | 57,737 | 33,080 |
| Leisure | 96,584 | 99,284 | 100,104 | 100,985 | 57,834 |

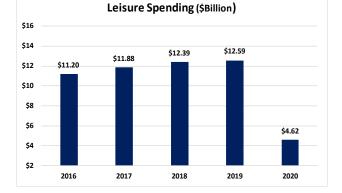
Source: Tourism Economics

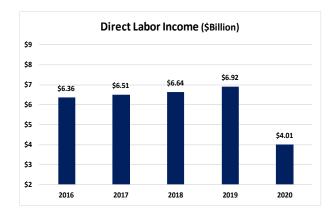


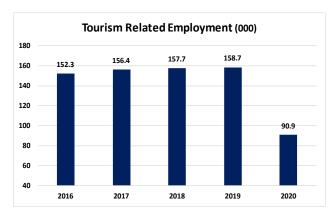


Economic Impact of Tourism In Chicago 2020









Source: Tourism Economics